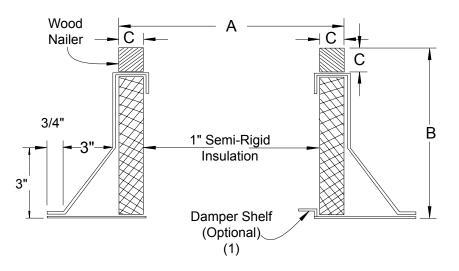
INSULATED CANTED ROOF CURB NON-PROPELLER PRODUCTS



Jenco**Fan**

6393 Powers Avenue Jacksonville, Florida 32217-2298 P: 904.731.4711 / F: 904.737.8322 www.Jencofan.com



OPTIONS:

- 1. Damper Shelf.
- 2. Metal Liner solid or screen type.
- 3. Burglar bars 1/2" dia. on 6" centers.
- 4. Finishes baked or air-dried enamel or epoxy.
- 5. Heights: 8, 12, 16, 18, 20, 24" or special heights.
- 6. Single pitch or double pitch.
- 7. Aluminum construction.
- 8. Standard curb is "RF" roof over type. ("SF" available upon request)

	"A" OD (Square) CURB				[)B	"B"	"C"		
FAN SIZE	I TXR I TXD I RCX11 I		RED / LPD	FAN SIZE	CURB OD "A"	CURB HEIGHT	WOOD NAILER			
6	-	14-3/4	-	14-3/4	6	14-3/4				
8	14-3/4	14-3/4	14-3/4	14-3/4	8	14-3/4				
10	14-3/4	14-3/4	14-3/4	14-3/4	9	14-3/4				
12	22-1/4	22-1/4	22-1/4	22-1/4	11	22-1/4				
15	22-1/4	22-1/4	22-1/4	22-1/4	12	12 22-1/4				
18	27-3/4	-	27-3/4	-	14	22-1/4				
20	-	-	27-3/4	-	16	22-1/4	12"	1-1/2"		
24	33-3/4	-	33-3/4	-	18	27-3/4	STD	Sq		
26	-	-	33-3/4	-	20	27-3/4				
30	40-3/4	-	40-3/4	-	24	33-3/4				
33	-	-	40-3/4	-	30	40-3/4				
36	40-3/4	-	40-3/4	-	36	40-3/4				
42	53-1/4	-	-	-	42	53-1/4				
48	53-1/4	-	-	_	48	53-1/4				

1. Damper shelf opening to be 1" less than damper size. Shelf must be specified if required. ROOF OPENING

2. All curbs are 18 gauge G-90 galvanized steel with continuous seams. Curb O.D. (A Dimension) Less 3.25 inches

3. See current curb submittal for all propeller fan roof curbs.

ACCESSORY ITEMS	1	2	3	4	5	ACCESSORY ITEMS	1	2	3	4	5
Project:						Submitted:					
Project: Customer:						Approved:					
Location:											

TYPE SF SELF-FLASHING CURB

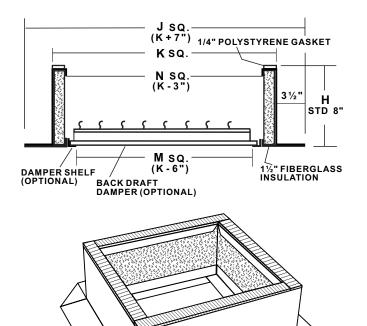
JencoFan 6393 Powers Avenue

Jacksonville, Florida 32217-2298 P: 904.731.4711 / F: 904.737.8322 www.Jencofan.com



STANDARD FEATURES

- Constructed of 18 ga. galv. steel with continuous welded seams and integral base plate for water tightness and extra strength.
- Wide base flashing to insure adequate bond to roofing surface for water tight seal to roof.
- Lined with 1-1/2" fire proof sound attenuating thermal insulation.
- Top of curb covered with 1/4" polystyrene gasket for weather seal and to reduce metal to metal conducted noise.



PROJECT	
LOCATION	
ARCHITECT	
ENGINEER	
CONTRACTOR	
SUBMITTED BY	
DATE	P.O. NO.

OPTIONS

- Constructed of .063" aluminum.
- Interior metal liner.
- Standard heights of 12, 14, 16, 18, 20, 24", or any special height.
- Damper shelf standard or custom size opening.
- Wide flange (6" or 8" wide).
- Backdraft damper.
- Protective or decorative coatings.
- Heavy-gauge construction.

SPECIFICATIONS AND DIMENSIONS									
REFERENCE	QUANTITY	GALV. OR ALUM.	к	Ν	М	Н	OPTIONS		

CURB CAP ADAPTOR SPUN PRODUCTS ONLY (+ or - 4 inches) Square ONLY - NO Rectangles

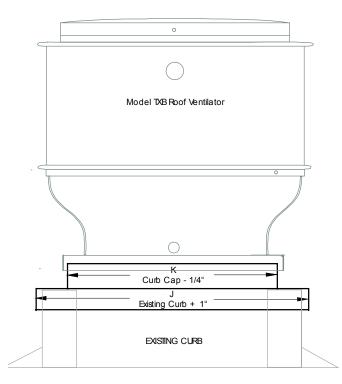


5393 Powers Avenue Jacksonville, Florida 32217-2298 P: 904.731.4711 / F: 904.737.8322 www.Jencofan.com



STANDARD FEATURES

• Heavy-gauge aluminum construction with continuous welded seams for water tightness and extra strength.



K - MEASUREMENT

1/4" LESS THAN FAN BASE

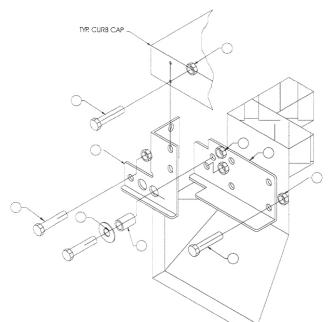
J - MEASUREMENT

1" LARGER THAN EXISTING CURB O.D.

SPECIFICATIONS AND DIMENSIONS									
REFERENCE	QUANTITY	K	OPTIONS						

PROJECT LOCATION ARCHITECT ENGINEER CONTRACTOR SUBMITTED BY DATE P.O. NO.

CURB HINGE ACCESSORY





6393 Powers Avenue Jacksonville, Florida 32217-2298 P: 904.731.4711 / F: 904.737.8322 www.Jencofan.com



ITEM #	PART #	DESCRIPTION	QTY	ITEM #	PART #	DESCRIPTION	QTY
1	634012	3/8" Flat Washer	2	6	90005802	Hinge Bracket Left Half	1
2	634025	3/8-16 Loknut	2	7	90005101	Curb Hinge Bracket Right	1
3	603656	3/8 x 1-1/4" Long Spacer	2	8	634002	5/16-18 x 3/4 Hex Bolt	16
4	634138	3/8-16 x 2" Long Bolt	4	9	634027	5/16-18 Flange Nut	16
5	90005702	Hinge Bracket Right Half	1	10	90005201	Curb Hinge Bracket Left*	1
*Items or	n opposite s	ide, not shown		11	634028	13/8-16 Flange Nut	2

Note: Curb cap needs to be $\frac{1}{2}$ " minimum larger than the roof curb or roof curb adaptor to allow for bolt head clearance and curb cap tilting around the roof curb or roof curb adaptor.

- 1. With fan in place on roof curb, locate the hinge cap on both end, mark the holes for 5/16" diameter bolts, drill (8) 11/32" diameter holes at the marked locations.
- 2. Attach the hinge cap (items 6 & 7) to curb cap or fan using (8) 5/16" bolts & flanged nuts, locate bolt head on the inside of the curb cap.
- 3. With unit in place on roof curb, align curb hinge on roof curb or curb cap adaptor as shown and mark the (8) locations in the roof curb or curb adaptor**.
- 4. Drill (8) 11/32" diameter holes in previously marked hole locations.
- 5. Attach curb hinge to roof curb using (8) 5/16" diameter bolts.
- 6. You can now tilt the fan open about 60°, use the 3/8" bolt to lock the fan in place and prevent it from tipping or slamming shut.
- 7. Remove the locking bolt when closing back the fan in place, store the bolt next to the fan for future openings or locks.
- **CAUTION:** Make sure to remove grease box (if applicable) when tilting the fan to prevent any spillage.

** Two hinge pivot holes are provided in the curb hinge to allow the curb hinge to be mounted higher or lower on the roof curb as required.

BACKDRAFT DAMPER FOR ROOF MOUNTED AND INLINE **CENTRIFUGAL/PROPELLER EXHAUST FANS**



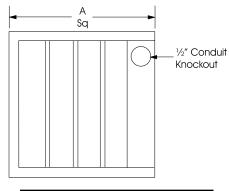
P: 904.731.4711 / F: 904.737.8322 www.Jencofan.com

ntilation Group

Soler&Palau

MOTOR KIT OPTIONAL

2



OPTIONAL 1 8" MOTOR KIT 4" Max 4 **≜** 2" 4 1/2" 6 ¥. Spring tension adjustment holes

AIR FLOW

CAUTION: Motor kits are not suitable for use in explosive or flammable areas or airflows.

For low velocity (CFM) field adjustment of spring tension may

be required to ensure that damper blades open completely.

tension adjustment holes 47 **CENTRIFUGAL ROOF FANS** PROPELLER **INLINE FANS AIR FLOW** FAN DB, RED, TXB, LPD, TXD SQB SQD ARE SIZE "A" "A" "A" SQUARE "A" SQUARE SQUARE SQUARE 6 11 9 _ _ Spring 7 12 _ 8 11 12 12 --‰-Įáa 9 11 ⊢∿ֿו _ 11 10 14 14 14 STANDARD SPECIFICATIONS: 11/12 18 18 18 18 Maximum Face Velocity: 2250 fpm Dimensions: See sizing chart 18 14 _ --"A" Dimension is square damper size Frame: Galvanized steel, 2" Deep 18 22 20 15 _ Blades: 26 gauge Mill Finish aluminum. Blade pivots: Stainless steel rivet at all pivot points. 18 22 16 _ _ Seals: Felt between adjacent blades. Counter Balance: Adjustable spring tension. 18 24 24 _ Finish: Mill Max Temp: Damper 250° F 20 24 28 26 -Motor 130° F CAUTION: Motor kits are not suitable for use in explo-24 30 35 -sive or flammable areas or airflows. 30 36 40 -_ NOTES: Units are undersized 1/4" to fit in square ducts. 36 36 48 _ -(2) Do not mount fan less than 1/3 diameter of the fan from the damper. 48 54 42 _ _ (3) Dampers shipped in individual cartons. (4) Motor kits ship loose for field installation. 48 48 --_ ACCESSORY ITEMS 2 ACCESSORY ITEMS 1 3 4 5 1 2 3 4 5

Project: Customer:			Submitted: _ Approved: _		1	1	

Location: